2012 Parent Survey Data

William Searle Institutional Research & Planning

2012 Parent Survey

http://irp.dpb.cornell.edu/surveys/parent-survey

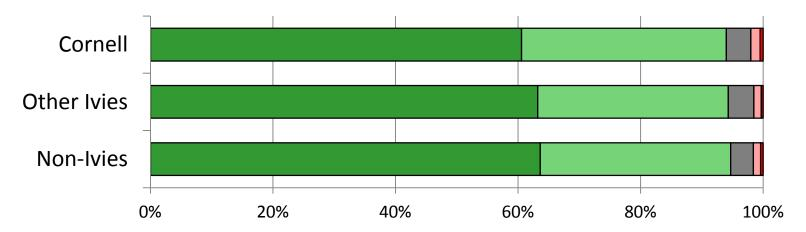
			Generally	,	Generally	education at Corne	
Row percentages		Very dissatisfied	dissatisfied	Ambivalent	satisfied	Very satisfied	Count
Cornell and Peers**	Cornell	.5%	1.5%	4.0%	33.4%	60.5%	5,385
	Other Ivies	.3%	1.2%	4.2%	31.1%	63.2%	16,064
	Non-Ivies	.4%	1.2%	3.7%	31.1%	63.7%	26,228
Cornell by parent sex	Female	.4%	1.4%	4.2%	33.3%	60.7%	2,993
	Male	.5%	1.7%	3.8%	33.7%	60.3%	2,389
Cornell by student sex	Female	.3%	1.5%	3.8%	34.0%	60.5%	2,600
	Male	.6%	1.6%	4.3%	32.9%	60.5%	2,785
Cornell by student class year**	Freshman	.1%	1.1%	4.1%	32.7%	61.9%	1,484
	Sophomore	.5%	1.6%	3.8%	39.6%	54.6%	1,481
	Junior	.6%	1.8%	5.0%	32.5%	60.2%	1,210
	Senior	.7%	1.7%	3.4%	27.6%	66.5%	1,205
Cornell by student college**	CALS	.3%	1.7%	3.2%	33.1%	61.7%	1,252
	AAP	.6%	1.8%	2.4%	30.5%	64.6%	164
	Arts & Sciences	.6%	1.4%	6.0%	36.1%	55.9%	1,702
	Engineering	.6%	1.6%	3.7%	35.2%	58.9%	1,198
	Hotel	.3%	.9%	1.6%	27.8%	69.3%	316
	Human Ecology	.5%	1.9%	3.8%	29.4%	64.4%	419
	ILR	.0%	1.5%	2.1%	26.3%	70.1%	334

^{**} p<.01, * p<.05 (based on chi-square)

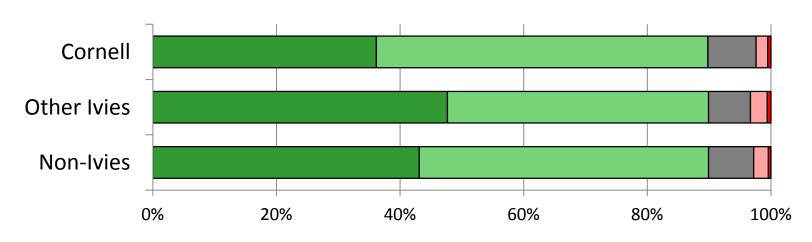
Satisfaction with Undergraduate Education

Parents





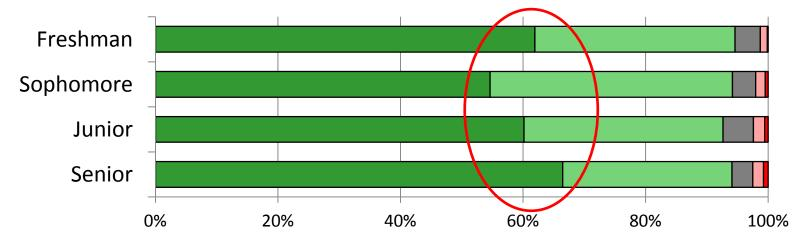
Seniors (2012 Senior Survey)



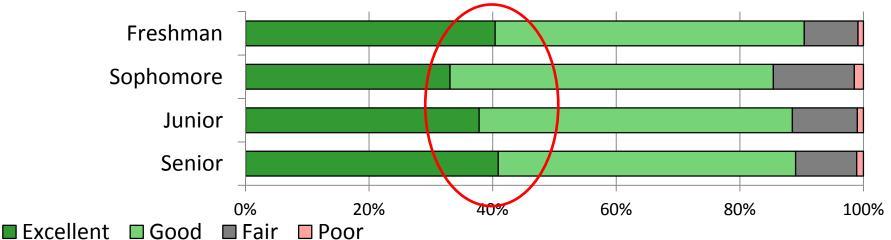
Undergraduate Education

Cornell Parents by Class Year of Student

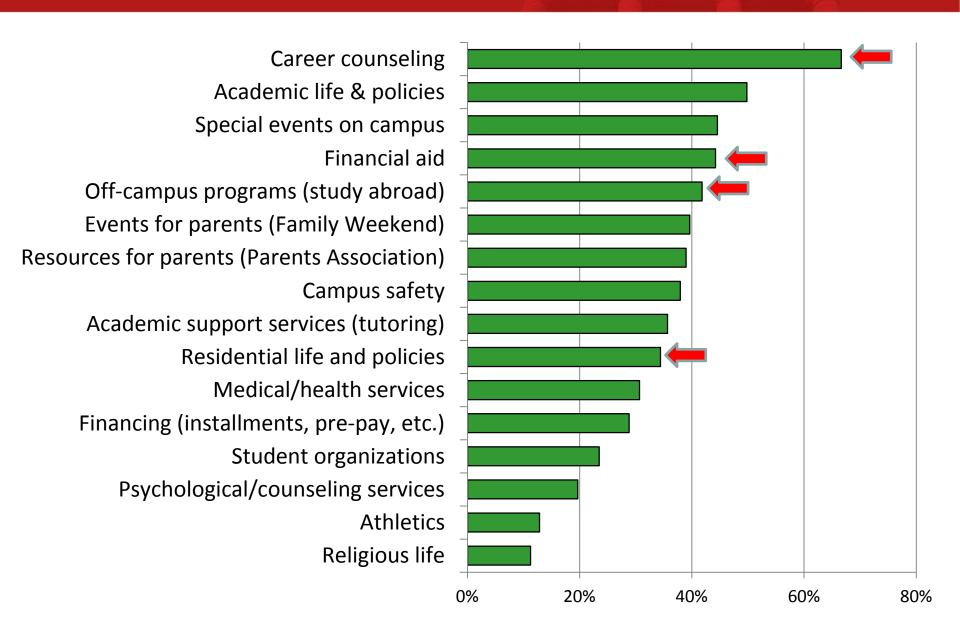
■ Very satisfied ■ Generally satisfied ■ Ambivalent ■ Generally dissatisfied ■ Very dissatisfied



Cornell Students by Class Year (2011 PULSE)



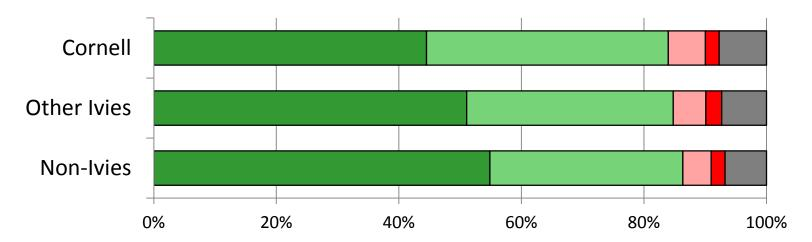
Things parents want to hear more about



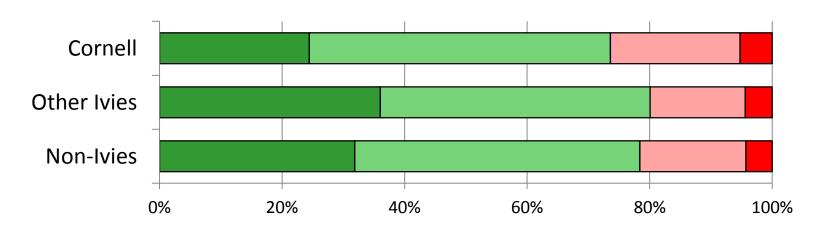
Sense of community on campus

Parents

■ Very satisfied ■ Generally satisfied ■ Generally dissatisfied ■ Very dissatisfied ■ Don't know



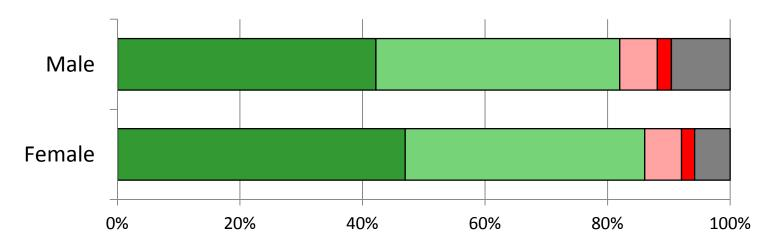
Students (2011 PULSE)



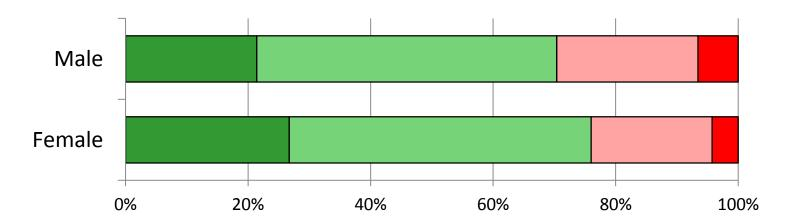
Sense of community on campus

Cornell Parents by Student Sex

■ Very satisfied ■ Generally satisfied ■ Generally dissatisfied ■ Very dissatisfied ■ Don't know



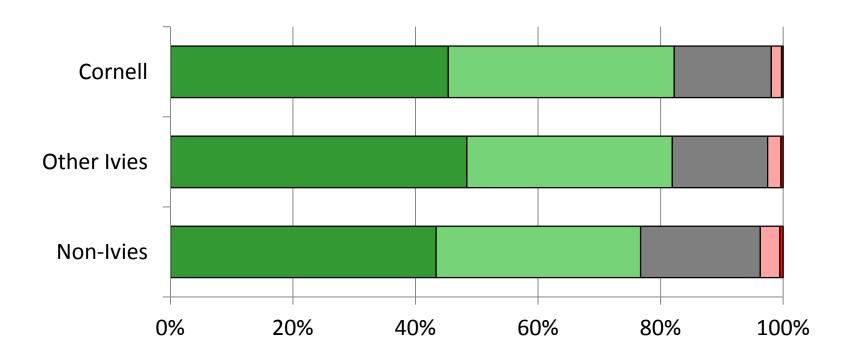
Cornell Students by Sex (2011 PULSE)



Cornell is a place where people of different racial and ethnic backgrounds can feel welcome

Parents

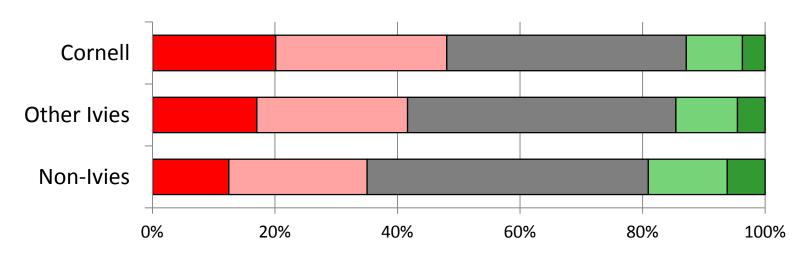
■ Agree strongly ■ Agree somewhat ■ Neither agree nor disagree ■ Disagree somewhat ■ Disagree strongly



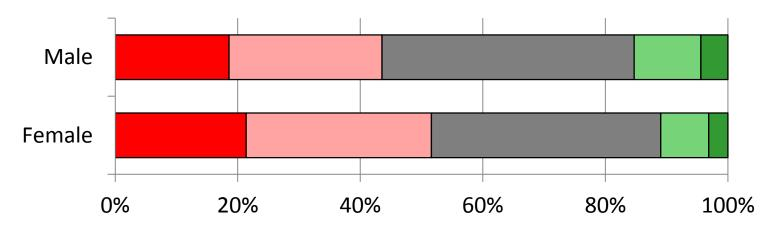
Alcohol plays too dominant a role in social life at Cornell

Parents

■ Agree strongly □ Agree somewhat □ Neither agree nor disagree □ Disagree somewhat □ Disagree strongly

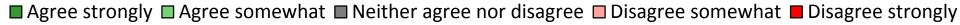


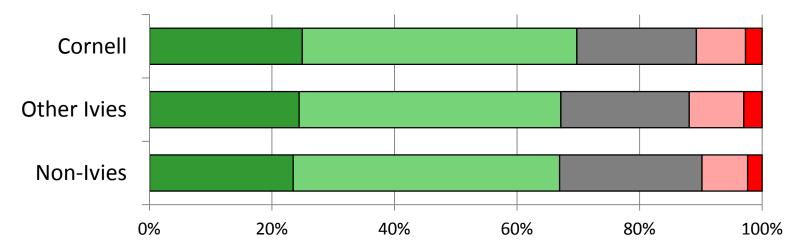
Cornell Parents by Parent Sex



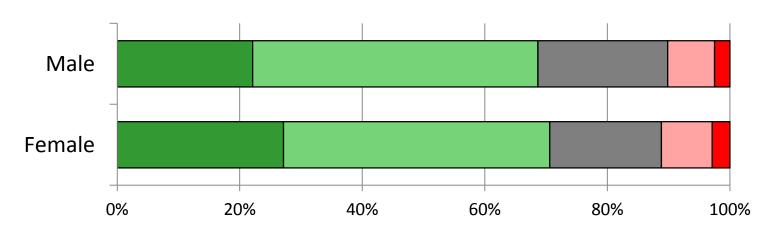
Cornell provides adequate resources for the health and wellness of students

Parents





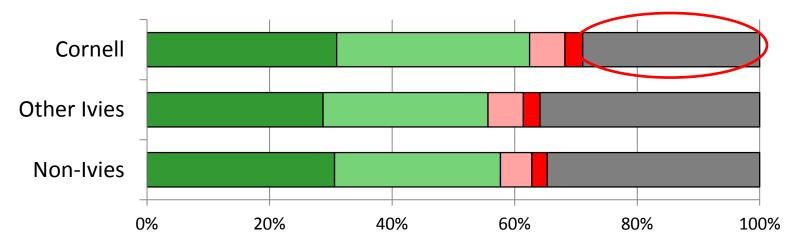
Cornell Parents by Parent Sex



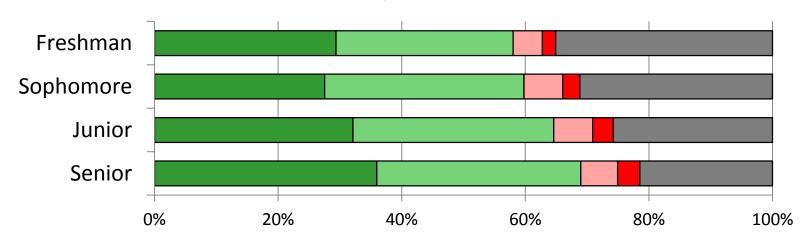
Administration's responsiveness to parent concerns





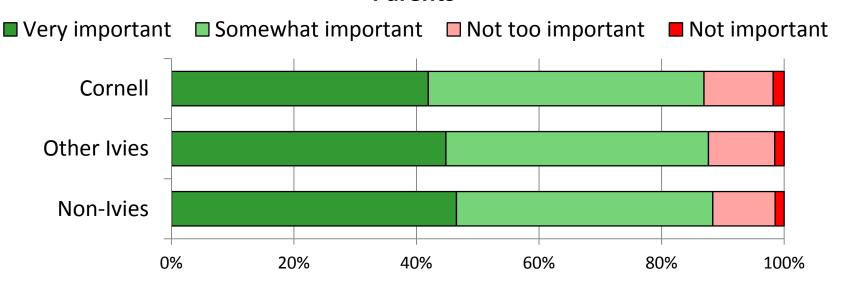


Cornell Parents by Student Class Year

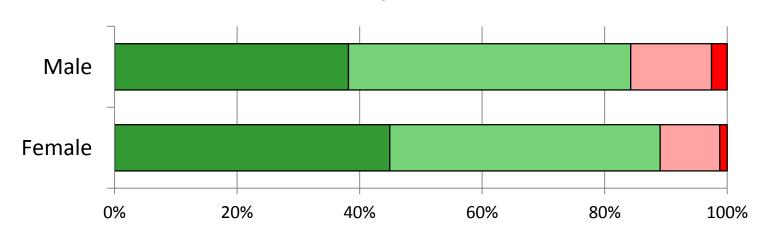


How important is it that Cornell... Encourage community service and volunteering

Parents

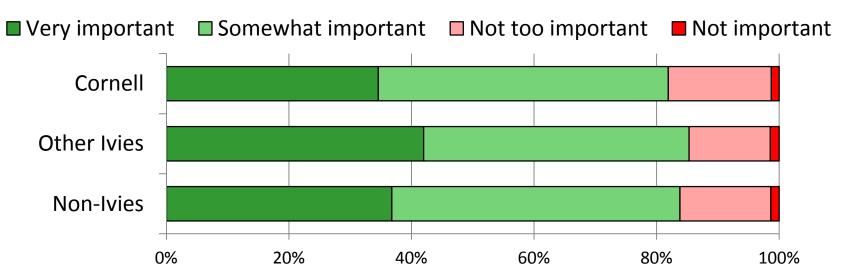


Cornell Parents by Parent Sex

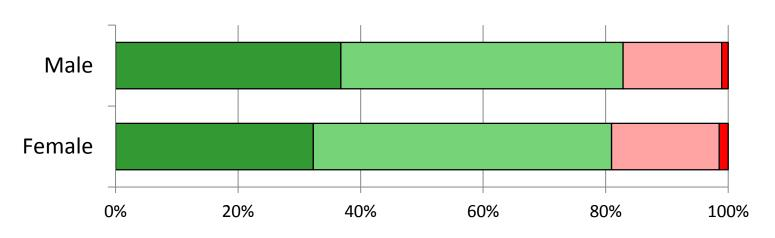


How important is it that Cornell... Provide extensive extracurricular and athletic options

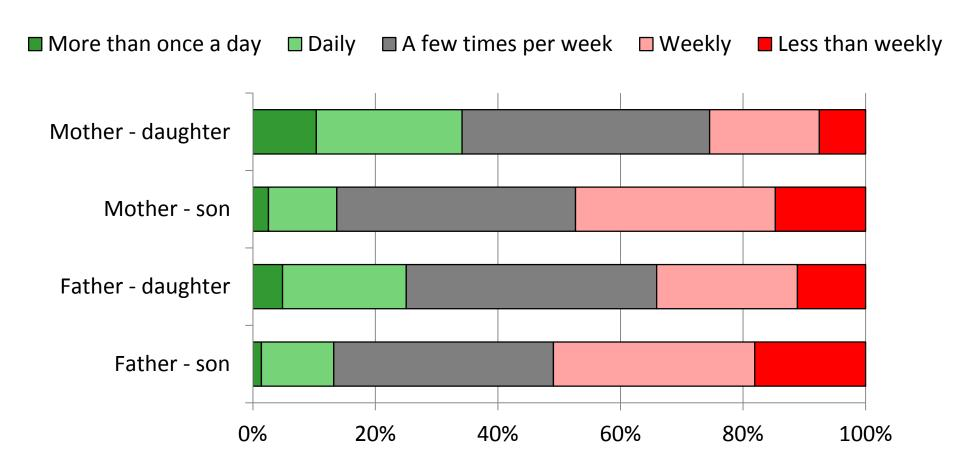
Parents



Cornell Parents by Student Sex



During the current school year, about how often have you and your child been in touch?



What has been the impact on your family of paying for your child to attend Cornell?

Parent & Senior Survey Data Combined

